


Luxury Detailing



GRAB RAILS

There is a strong likelihood that at some time in our life our mobility – or that of a friend or relative – will be compromised. In the event this disability is permanent, affecting ambulation and transfers within the home, support rails become a necessity. Hawthorn Hill's Grab Rail Collection now delivers the opportunity to add this support, without compromising interior aesthetics.

The Hawthorn Hill range of luxury Grab Rails are designed to complement existing fittings in the bathroom and also look stylish in other settings, such as the kitchen or bedroom. They are available as either straight rails or L-shaped left or right-handed designs, in Contemporary, Traditional and Ornate styling.

Hand crafted in the UK from premium brass, they are finished to perfection in one of the Hawthorn Hill finishes: Chrome, Nickel, Brushed Nickel, Gold, Bronze, Polished Brass, Satin Brass, Antique Brass and Gunmetal.

Hawthorn Hill grab rails are tested for compliance with the Australian Standard for Access and Disability, ready for installation into Australian and New Zealand homes. They are moisture resistant, allowing them to be placed in showers and over baths, where they are most needed. They can be earthed to reduce static and electricity build-up, a requirement when fitted in wet areas. Available in a range of sizes and layouts, Hawthorn Hill Grab Rails can also be customised to combat any potential bathroom constraints.

These superior grab rails are a classy alternative to the basic, industrial fittings commonly prescribed for this purpose, offering stylish function where assistance is needed.

Luxury Detailing

TRADITIONAL 300MM GRAB RAIL.

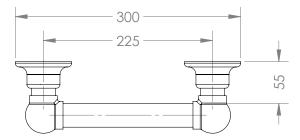
CODE: HHTS-GRAB300

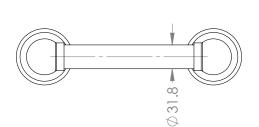
COMPLIANT GRAB RAILS:

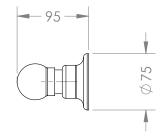
TESTED FOR COMPLIANCE WITH AUSTRALIAN STANDARD **AS 1428.1 2009** DESIGN FOR ACCESS AND MOBILITY.

- DESIGNED FOR INSTALLATION IN AUSTRALIA & NEW ZEALAND
- MADE IN ENGLAND
- HAND CRAFTED & HAND FINISHED
- PREMIUM QUALITY 32MM BRASS TUBE AND FITTINGS
- CONCEALED SINGLE FIXING SCREW IN EACH MOUNT
- MOISTURE RESISTANT FOR USE
 WITHIN SHOWERS AND OVER BATHS
- CAN BE EARTHED TO REDUCE STATIC ELETRICITY BUILD-UP









Luxury Detailing

TRADITIONAL 450MM GRAB RAIL.

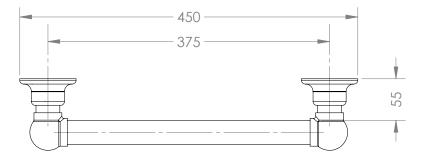
CODE: HHTS-GRAB450

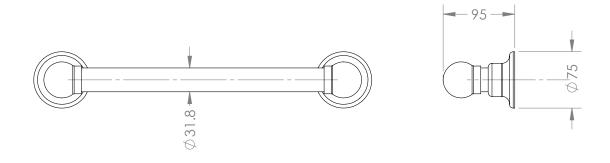
COMPLIANT GRAB RAILS:

TESTED FOR COMPLIANCE WITH AUSTRALIAN STANDARD **AS 1428.1 2009** DESIGN FOR ACCESS AND MOBILITY.

- DESIGNED FOR INSTALLATION IN AUSTRALIA & NEW ZEALAND
- MADE IN ENGLAND
- HAND CRAFTED & HAND FINISHED
- PREMIUM QUALITY 32MM BRASS TUBE AND FITTINGS
- CONCEALED SINGLE FIXING SCREW IN EACH MOUNT
- MOISTURE RESISTANT FOR USE
 WITHIN SHOWERS AND OVER BATHS
- CAN BE EARTHED TO REDUCE STATIC ELETRICITY BUILD-UP







FINISHES: CHROME (CP) • NICKEL (NI) • PEWTER (PF) • GOLD (IG) • BRONZE (BZ) SATIN BRASS (SB) • POLISHED BRASS (BR) • ANTIQUE BRASS (AB) • GUN METAL (GM)

Luxury Detailing

TRADITIONAL 600MM GRAB RAIL.

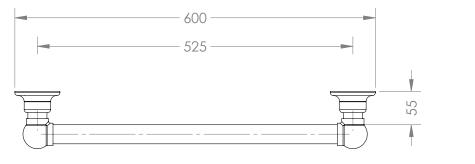
CODE: HHTS-GRAB600

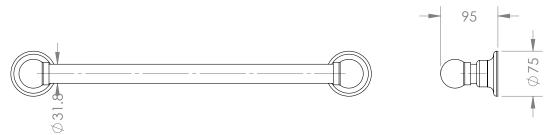
COMPLIANT GRAB RAILS:

TESTED FOR COMPLIANCE WITH AUSTRALIAN STANDARD **AS 1428.1 2009** DESIGN FOR ACCESS AND MOBILITY.

- DESIGNED FOR INSTALLATION IN AUSTRALIA & NEW ZEALAND
- MADE IN ENGLAND
- HAND CRAFTED & HAND FINISHED
- PREMIUM QUALITY 32MM BRASS TUBE AND FITTINGS
- CONCEALED SINGLE FIXING SCREW IN EACH MOUNT
- MOISTURE RESISTANT FOR USE
 WITHIN SHOWERS AND OVER BATHS
- CAN BE EARTHED TO REDUCE STATIC ELETRICITY BUILD-UP







Luxury Detailing

TRADITIONAL 900MM GRAB RAIL.

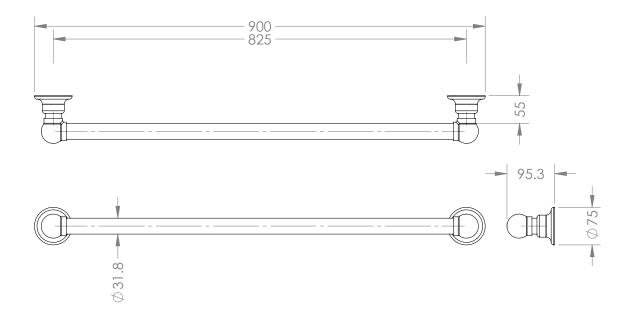
CODE: HHTS-GRAB900

COMPLIANT GRAB RAILS:

TESTED FOR COMPLIANCE WITH AUSTRALIAN STANDARD **AS 1428.1 2009** DESIGN FOR ACCESS AND MOBILITY.

- DESIGNED FOR INSTALLATION IN AUSTRALIA & NEW ZEALAND
- MADE IN ENGLAND
- HAND CRAFTED & HAND FINISHED
- PREMIUM QUALITY 32MM BRASS TUBE AND FITTINGS
- CONCEALED SINGLE FIXING SCREW IN EACH MOUNT
- MOISTURE RESISTANT FOR USE
 WITHIN SHOWERS AND OVER BATHS
- CAN BE EARTHED TO REDUCE STATIC ELETRICITY BUILD-UP





FINISHES: CHROME (CP) • NICKEL (NI) • PEWTER (PF) • GOLD (IG) • BRONZE (BZ) SATIN BRASS (SB) • POLISHED BRASS (BR) • ANTIQUE BRASS (AB) • GUN METAL (GM)

Luxury Detailing

TRADITIONAL L-SHAPED GRAB RAIL 450 X 450 OVERALL.

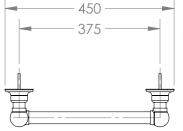
CODE: HHTL-GRAB450-450

COMPLIANT GRAB RAILS:

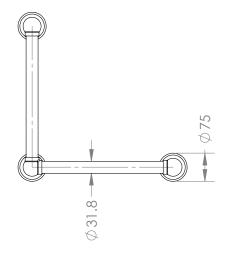
TESTED FOR COMPLIANCE WITH AUSTRALIAN STANDARD **AS 1428.1 2009** DESIGN FOR ACCESS AND MOBILITY.

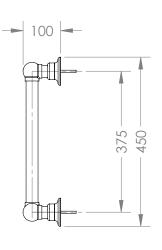
- DESIGNED FOR INSTALLATION IN AUSTRALIA & NEW ZEALAND
- MADE IN ENGLAND
- HAND CRAFTED & HAND FINISHED
- PREMIUM QUALITY 32MM BRASS TUBE AND FITTINGS
- CONCEALED SINGLE FIXING SCREW IN EACH MOUNT
- MOISTURE RESISTANT FOR USE
 WITHIN SHOWERS AND OVER BATHS
- CAN BE EARTHED TO REDUCE STATIC ELETRICITY BUILD-UP











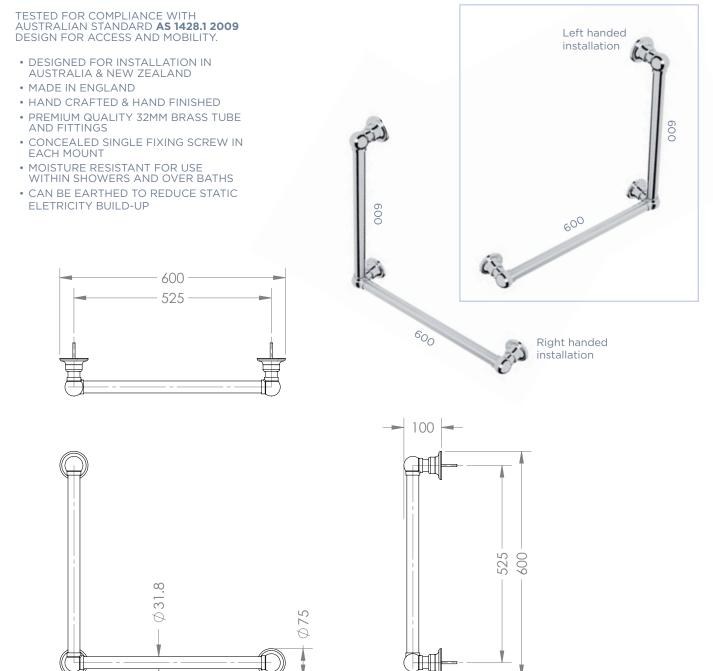
750

Luxury Detailing

TRADITIONAL L-SHAPED GRAB RAIL 600 X 600 OVERALL.

CODE: HHTL-GRAB600-600

COMPLIANT GRAB RAILS:



FINISHES: CHROME (CP) • NICKEL (NI) • PEWTER (PF) • GOLD (IG) • BRONZE (BZ) SATIN BRASS (SB) • POLISHED BRASS (BR) • ANTIQUE BRASS (AB) • GUN METAL (GM)

Luxury Detailing

TRADITIONAL LEFT HANDED L-SHAPED GRAB RAIL 450 X 600 OVERALL.

CODE: HHTL-GRAB450-600LH

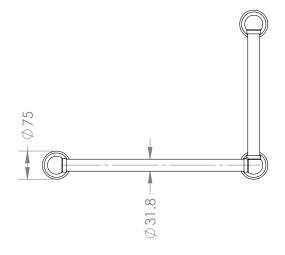
COMPLIANT GRAB RAILS:

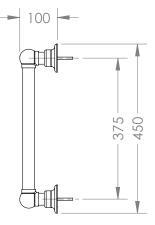
TESTED FOR COMPLIANCE WITH AUSTRALIAN STANDARD **AS 1428.1 2009** DESIGN FOR ACCESS AND MOBILITY.

- DESIGNED FOR INSTALLATION IN AUSTRALIA & NEW ZEALAND
- MADE IN ENGLAND
- HAND CRAFTED & HAND FINISHED
- PREMIUM QUALITY 32MM BRASS TUBE AND FITTINGS
- CONCEALED SINGLE FIXING SCREW IN EACH MOUNT
- MOISTURE RESISTANT FOR USE
 WITHIN SHOWERS AND OVER BATHS
- CAN BE EARTHED TO REDUCE STATIC ELETRICITY BUILD-UP









FINISHES: CHROME (CP) • NICKEL (NI) • PEWTER (PF) • GOLD (IG) • BRONZE (BZ) SATIN BRASS (SB) • POLISHED BRASS (BR) • ANTIQUE BRASS (AB) • GUN METAL (GM)

Luxury Detailing

TRADITIONAL LEFT HANDED L-SHAPED GRAB RAIL 450 X 900 OVERALL.

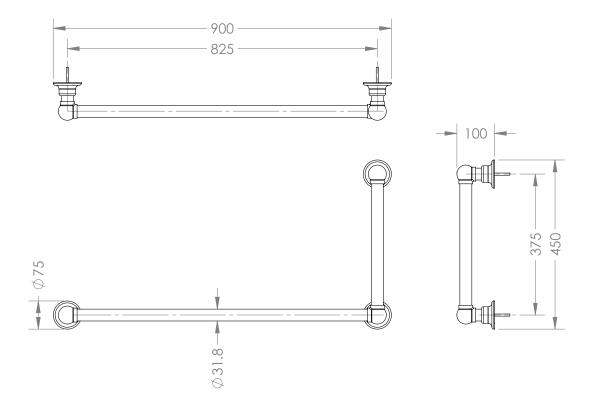
CODE: HHTL-GRAB450-900LH

COMPLIANT GRAB RAILS:

TESTED FOR COMPLIANCE WITH AUSTRALIAN STANDARD **AS 1428.1 2009** DESIGN FOR ACCESS AND MOBILITY.

- DESIGNED FOR INSTALLATION IN AUSTRALIA & NEW ZEALAND
- MADE IN ENGLAND
- HAND CRAFTED & HAND FINISHED
- PREMIUM QUALITY 32MM BRASS TUBE AND FITTINGS
- CONCEALED SINGLE FIXING SCREW IN EACH MOUNT
- MOISTURE RESISTANT FOR USE
 WITHIN SHOWERS AND OVER BATHS
- CAN BE EARTHED TO REDUCE STATIC ELETRICITY BUILD-UP





FINISHES: CHROME (CP) • NICKEL (NI) • PEWTER (PF) • GOLD (IG) • BRONZE (BZ) SATIN BRASS (SB) • POLISHED BRASS (BR) • ANTIQUE BRASS (AB) • GUN METAL (GM)

Luxury Detailing

TRADITIONAL LEFT HANDED L-SHAPED GRAB RAIL 600 X 900 OVERALL.

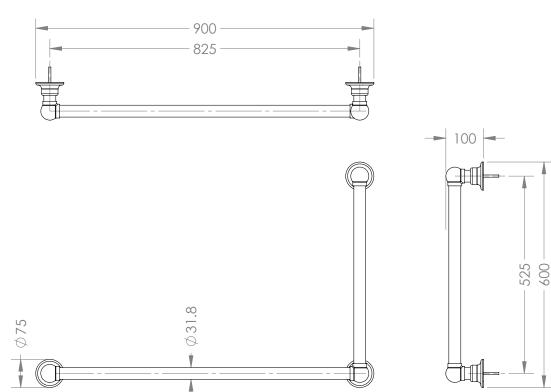
CODE: HHTL-GRAB600-900LH

COMPLIANT GRAB RAILS:

TESTED FOR COMPLIANCE WITH AUSTRALIAN STANDARD **AS 1428.1 2009** DESIGN FOR ACCESS AND MOBILITY.

- DESIGNED FOR INSTALLATION IN AUSTRALIA & NEW ZEALAND
- MADE IN ENGLAND
- HAND CRAFTED & HAND FINISHED
- PREMIUM QUALITY 32MM BRASS TUBE AND FITTINGS
- CONCEALED SINGLE FIXING SCREW IN EACH MOUNT
- MOISTURE RESISTANT FOR USE
 WITHIN SHOWERS AND OVER BATHS
- CAN BE EARTHED TO REDUCE STATIC ELETRICITY BUILD-UP





FINISHES: CHROME (CP) • NICKEL (NI) • PEWTER (PF) • GOLD (IG) • BRONZE (BZ) SATIN BRASS (SB) • POLISHED BRASS (BR) • ANTIQUE BRASS (AB) • GUN METAL (GM)

Luxury Detailing

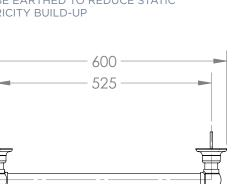
TRADITIONAL RIGHT HANDED L-SHAPED GRAB RAIL 450 X 600 OVERALL.

CODE: HHTL-GRAB450-600RH

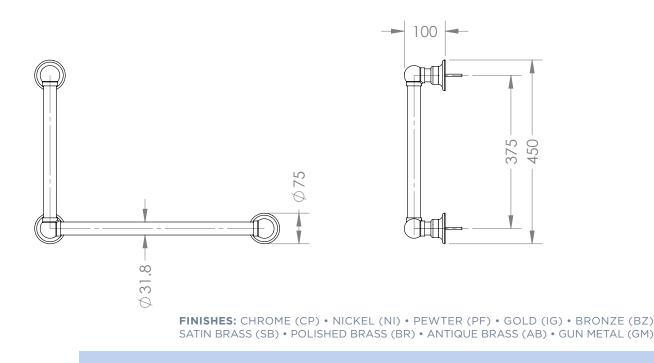
COMPLIANT GRAB RAILS:

TESTED FOR COMPLIANCE WITH AUSTRALIAN STANDARD **AS 1428.1 2009** DESIGN FOR ACCESS AND MOBILITY.

- DESIGNED FOR INSTALLATION IN AUSTRALIA & NEW ZEALAND
- MADE IN ENGLAND
- HAND CRAFTED & HAND FINISHED
- PREMIUM QUALITY 32MM BRASS TUBE AND FITTINGS
- CONCEALED SINGLE FIXING SCREW IN EACH MOUNT
- MOISTURE RESISTANT FOR USE
 WITHIN SHOWERS AND OVER BATHS
- CAN BE EARTHED TO REDUCE STATIC ELETRICITY BUILD-UP







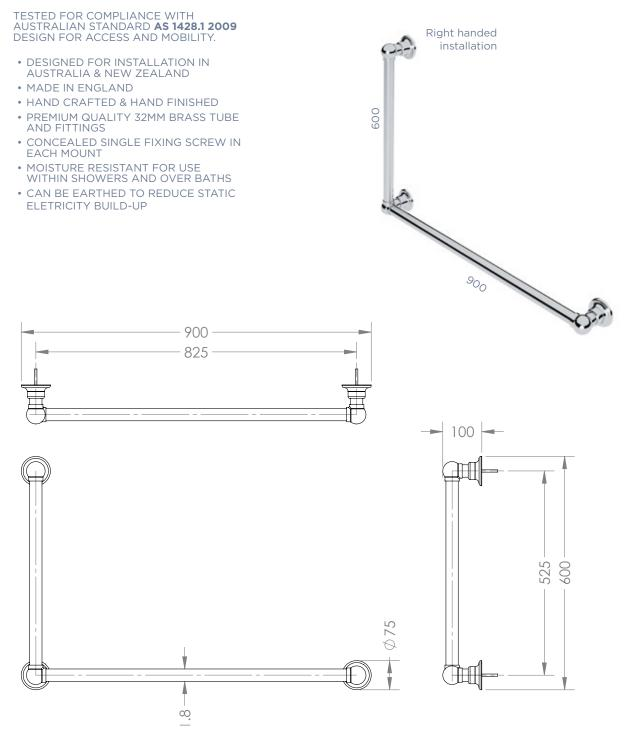
AUSTRALIA: THE ENGLISH TAPWARE COMPANY | 1300 01 61 81 | www.englishtapware.com.au NEW ZEALAND: IN RESIDENCE | 09 309 3023 | www.inres.co.nz

Luxury Detailing

TRADITIONAL RIGHT HANDED L-SHAPED GRAB RAIL 600 X 900 OVERALL.

CODE: HHTL-GRAB600-900RH

COMPLIANT GRAB RAILS:



FINISHES: CHROME (CP) • NICKEL (NI) • PEWTER (PF) • GOLD (IG) • BRONZE (BZ) SATIN BRASS (SB) • POLISHED BRASS (BR) • ANTIQUE BRASS (AB) • GUN METAL (GM)

Luxury Detailing

CONTEMPORARY 300MM GRAB RAIL.

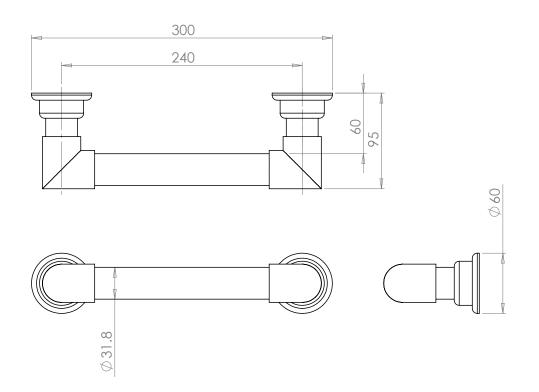
CODE: HHCS-GRAB300

COMPLIANT GRAB RAILS:

TESTED FOR COMPLIANCE WITH AUSTRALIAN STANDARD **AS 1428.1 2009** DESIGN FOR ACCESS AND MOBILITY.

- DESIGNED FOR INSTALLATION IN AUSTRALIA & NEW ZEALAND
- MADE IN ENGLAND
- HAND CRAFTED & HAND FINISHED
- PREMIUM QUALITY 32MM BRASS TUBE AND FITTINGS
- CONCEALED SINGLE FIXING SCREW IN EACH MOUNT
- MOISTURE RESISTANT FOR USE
 WITHIN SHOWERS AND OVER BATHS
- CAN BE EARTHED TO REDUCE STATIC ELETRICITY BUILD-UP





Luxury Detailing

CONTEMPORARY 450MM GRAB RAIL.


CODE: HHCS-GRAB450

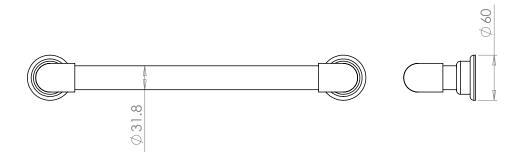
COMPLIANT GRAB RAILS:

TESTED FOR COMPLIANCE WITH AUSTRALIAN STANDARD **AS 1428.1 2009** DESIGN FOR ACCESS AND MOBILITY.

- DESIGNED FOR INSTALLATION IN AUSTRALIA & NEW ZEALAND
- MADE IN ENGLAND
- HAND CRAFTED & HAND FINISHED
- PREMIUM QUALITY 32MM BRASS TUBE AND FITTINGS
- CONCEALED SINGLE FIXING SCREW IN EACH MOUNT
- MOISTURE RESISTANT FOR USE
 WITHIN SHOWERS AND OVER BATHS
- CAN BE EARTHED TO REDUCE STATIC ELETRICITY BUILD-UP







Luxury Detailing

CONTEMPORARY 600MM GRAB RAIL.


CODE: HHCS-GRAB600

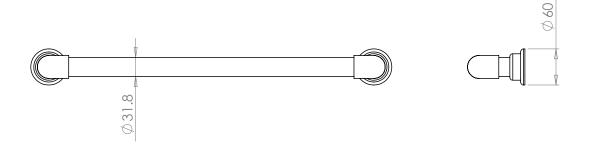
COMPLIANT GRAB RAILS:

TESTED FOR COMPLIANCE WITH AUSTRALIAN STANDARD **AS 1428.1 2009** DESIGN FOR ACCESS AND MOBILITY.

- DESIGNED FOR INSTALLATION IN AUSTRALIA & NEW ZEALAND
- MADE IN ENGLAND
- HAND CRAFTED & HAND FINISHED
- PREMIUM QUALITY 32MM BRASS TUBE AND FITTINGS
- CONCEALED SINGLE FIXING SCREW IN EACH MOUNT
- MOISTURE RESISTANT FOR USE
 WITHIN SHOWERS AND OVER BATHS
- CAN BE EARTHED TO REDUCE STATIC ELETRICITY BUILD-UP







FINISHES: CHROME (CP) • NICKEL (NI) • PEWTER (PF) • GOLD (IG) • BRONZE (BZ) SATIN BRASS (SB) • POLISHED BRASS (BR) • ANTIQUE BRASS (AB) • GUN METAL (GM)

Luxury Detailing

CONTEMPORARY 900MM GRAB RAIL.


CODE: HHCS-GRAB900

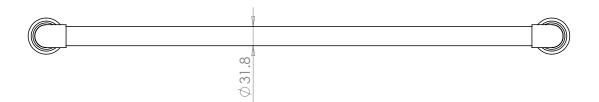
COMPLIANT GRAB RAILS:

TESTED FOR COMPLIANCE WITH AUSTRALIAN STANDARD **AS 1428.1 2009** DESIGN FOR ACCESS AND MOBILITY.

- DESIGNED FOR INSTALLATION IN AUSTRALIA & NEW ZEALAND
- MADE IN ENGLAND
- HAND CRAFTED & HAND FINISHED
- PREMIUM QUALITY 32MM BRASS TUBE AND FITTINGS
- CONCEALED SINGLE FIXING SCREW IN EACH MOUNT
- MOISTURE RESISTANT FOR USE
 WITHIN SHOWERS AND OVER BATHS
- CAN BE EARTHED TO REDUCE STATIC ELETRICITY BUILD-UP







FINISHES: CHROME (CP) • NICKEL (NI) • PEWTER (PF) • GOLD (IG) • BRONZE (BZ) SATIN BRASS (SB) • POLISHED BRASS (BR) • ANTIQUE BRASS (AB) • GUN METAL (GM)

Luxury Detailing

CONTEMPORARY L-SHAPED GRAB RAIL 450 X 450 OVERALL.

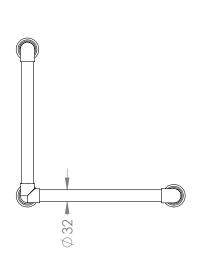
CODE: HHCL-GRAB450-450

COMPLIANT GRAB RAILS:

TESTED FOR COMPLIANCE WITH AUSTRALIAN STANDARD **AS 1428.1 2009** DESIGN FOR ACCESS AND MOBILITY.

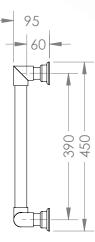
- DESIGNED FOR INSTALLATION IN AUSTRALIA & NEW ZEALAND
- MADE IN ENGLAND
- HAND CRAFTED & HAND FINISHED
- PREMIUM QUALITY 32MM BRASS TUBE AND FITTINGS
- CONCEALED SINGLE FIXING SCREW IN EACH MOUNT
- MOISTURE RESISTANT FOR USE
 WITHIN SHOWERS AND OVER BATHS
- CAN BE EARTHED TO REDUCE STATIC ELETRICITY BUILD-UP





450 390

Ø 60



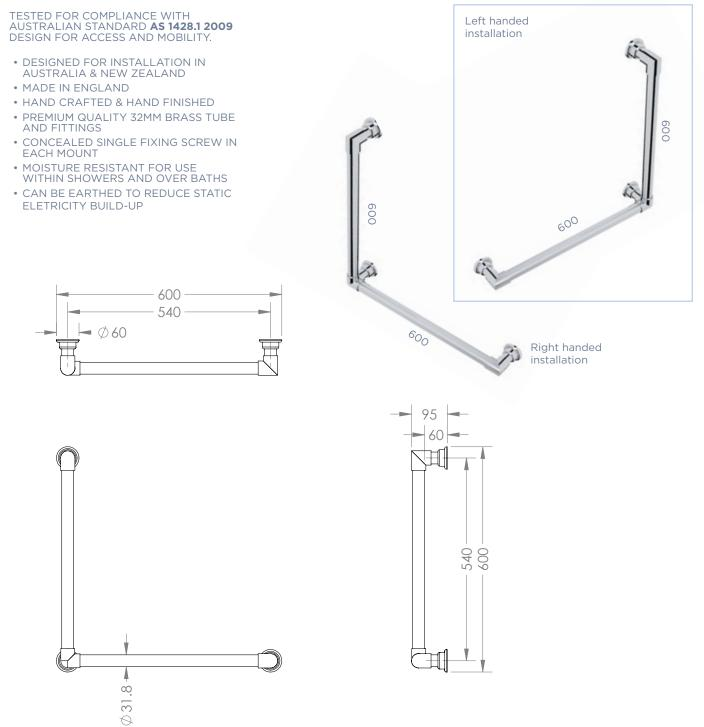
FINISHES: CHROME (CP) • NICKEL (NI) • PEWTER (PF) • GOLD (IG) • BRONZE (BZ) SATIN BRASS (SB) • POLISHED BRASS (BR) • ANTIQUE BRASS (AB) • GUN METAL (GM)

Luxury Detailing

CONTEMPORARY L-SHAPED GRAB RAIL 600 X 600 OVERALL.

CODE: HHCL-GRAB600-600

COMPLIANT GRAB RAILS:



AUSTRALIA: THE ENGLISH TAPWARE COMPANY | 1300 01 61 81 | www.englishtapware.com.au NEW ZEALAND: IN RESIDENCE | 09 309 3023 | www.inres.co.nz

Luxury Detailing

CONTEMPORARY LEFT-HANDED L-SHAPED GRAB RAIL 450 X 600 OVERALL.

CODE: HHCL-GRAB450-600LH

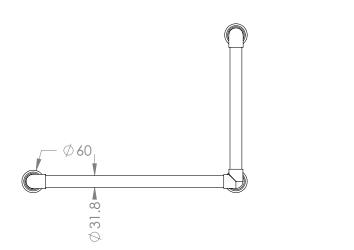
COMPLIANT GRAB RAILS:

TESTED FOR COMPLIANCE WITH AUSTRALIAN STANDARD **AS 1428.1 2009** DESIGN FOR ACCESS AND MOBILITY.

- DESIGNED FOR INSTALLATION IN AUSTRALIA & NEW ZEALAND
- MADE IN ENGLAND
- HAND CRAFTED & HAND FINISHED
- PREMIUM QUALITY 32MM BRASS TUBE AND FITTINGS
- CONCEALED SINGLE FIXING SCREW IN EACH MOUNT
- MOISTURE RESISTANT FOR USE
 WITHIN SHOWERS AND OVER BATHS
- CAN BE EARTHED TO REDUCE STATIC ELETRICITY BUILD-UP









FINISHES: CHROME (CP) • NICKEL (NI) • PEWTER (PF) • GOLD (IG) • BRONZE (BZ) SATIN BRASS (SB) • POLISHED BRASS (BR) • ANTIQUE BRASS (AB) • GUN METAL (GM)

Luxury Detailing

CONTEMPORARY LEFT-HANDED L-SHAPED GRAB RAIL 450 X 900 OVERALL.

CODE: HHCL-GRAB450-900LH

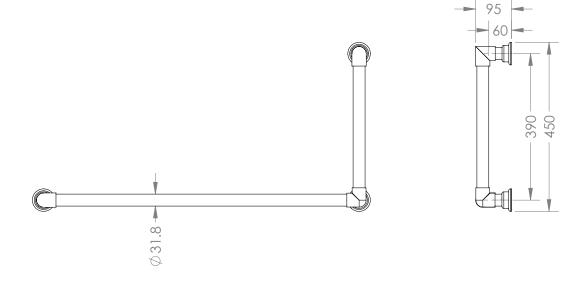
COMPLIANT GRAB RAILS:

TESTED FOR COMPLIANCE WITH AUSTRALIAN STANDARD **AS 1428.1 2009** DESIGN FOR ACCESS AND MOBILITY.

- DESIGNED FOR INSTALLATION IN AUSTRALIA & NEW ZEALAND
- MADE IN ENGLAND
- HAND CRAFTED & HAND FINISHED
- PREMIUM QUALITY 32MM BRASS TUBE AND FITTINGS
- CONCEALED SINGLE FIXING SCREW IN EACH MOUNT
- MOISTURE RESISTANT FOR USE
 WITHIN SHOWERS AND OVER BATHS
- CAN BE EARTHED TO REDUCE STATIC ELETRICITY BUILD-UP







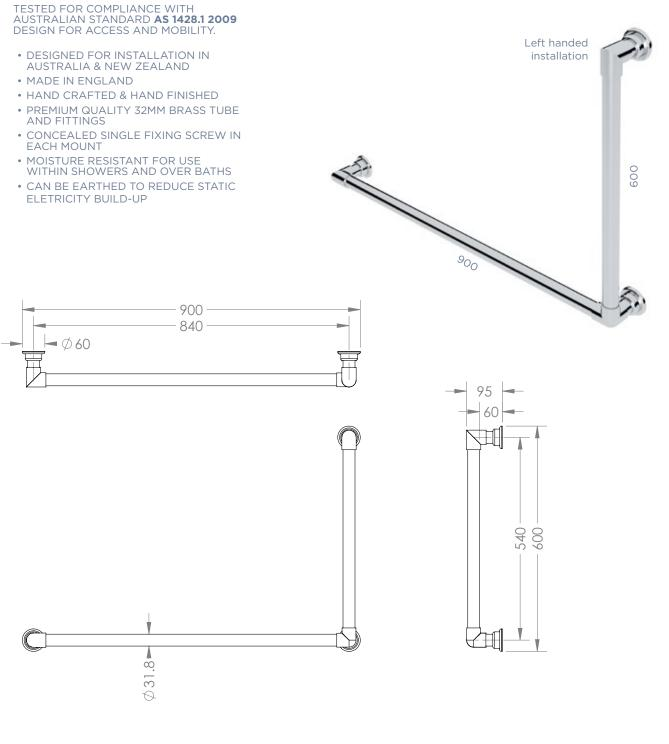
FINISHES: CHROME (CP) • NICKEL (NI) • PEWTER (PF) • GOLD (IG) • BRONZE (BZ) SATIN BRASS (SB) • POLISHED BRASS (BR) • ANTIQUE BRASS (AB) • GUN METAL (GM)

Luxury Detailing

CONTEMPORARY LEFT-HANDED L-SHAPED GRAB RAIL 600 X 900 OVERALL.

CODE: HHCL-GRAB600-900LH

COMPLIANT GRAB RAILS:



FINISHES: CHROME (CP) • NICKEL (NI) • PEWTER (PF) • GOLD (IG) • BRONZE (BZ) SATIN BRASS (SB) • POLISHED BRASS (BR) • ANTIQUE BRASS (AB) • GUN METAL (GM)

Luxury Detailing

CONTEMPORARY RIGHT-HANDED L-SHAPED GRAB RAIL 450 X 600 OVERALL.

CODE: HHCL-GRAB450-600RH

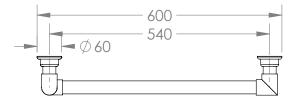
COMPLIANT GRAB RAILS:

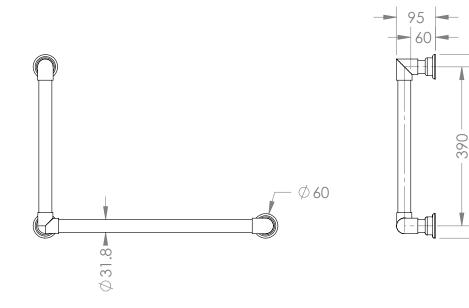
TESTED FOR COMPLIANCE WITH AUSTRALIAN STANDARD **AS 1428.1 2009** DESIGN FOR ACCESS AND MOBILITY.

- DESIGNED FOR INSTALLATION IN AUSTRALIA & NEW ZEALAND
- MADE IN ENGLAND
- HAND CRAFTED & HAND FINISHED
- PREMIUM QUALITY 32MM BRASS TUBE AND FITTINGS
- CONCEALED SINGLE FIXING SCREW IN EACH MOUNT
- MOISTURE RESISTANT FOR USE
 WITHIN SHOWERS AND OVER BATHS
- CAN BE EARTHED TO REDUCE STATIC ELETRICITY BUILD-UP



450





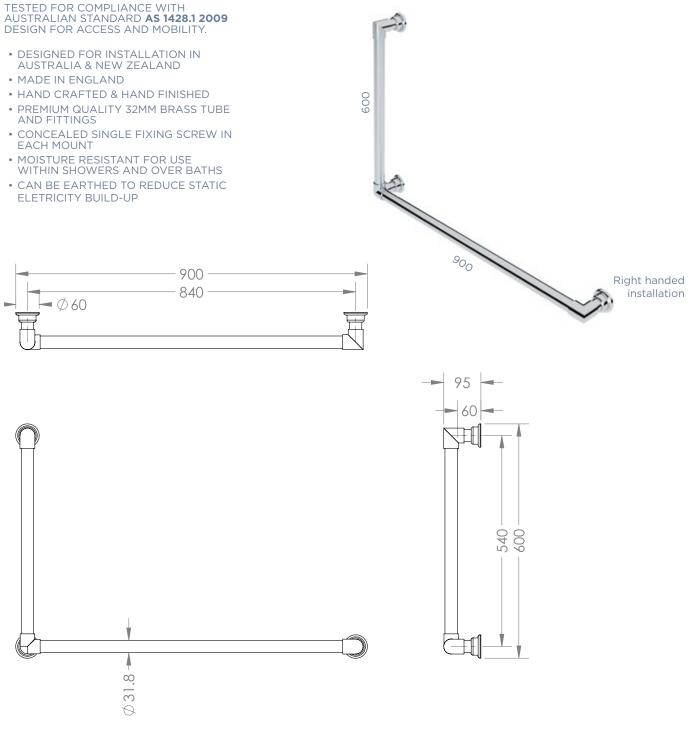
FINISHES: CHROME (CP) • NICKEL (NI) • PEWTER (PF) • GOLD (IG) • BRONZE (BZ) SATIN BRASS (SB) • POLISHED BRASS (BR) • ANTIQUE BRASS (AB) • GUN METAL (GM)

Luxury Detailing

CONTEMPORARY RIGHT-HANDED L-SHAPED GRAB RAIL 600 X 900 OVERALL.

CODE: HHCL-GRAB600-900RH

COMPLIANT GRAB RAILS:



FINISHES: CHROME (CP) • NICKEL (NI) • PEWTER (PF) • GOLD (IG) • BRONZE (BZ) SATIN BRASS (SB) • POLISHED BRASS (BR) • ANTIQUE BRASS (AB) • GUN METAL (GM)

Luxury Detailing

ORNATE 300MM GRAB RAIL.

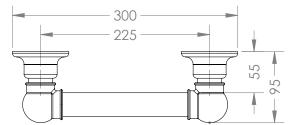
CODE: HHRS-GRAB300

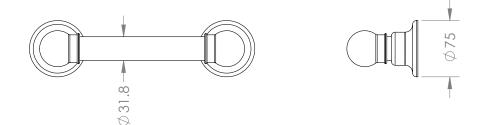
COMPLIANT GRAB RAILS:

TESTED FOR COMPLIANCE WITH AUSTRALIAN STANDARD **AS 1428.1 2009** DESIGN FOR ACCESS AND MOBILITY.

- DESIGNED FOR INSTALLATION IN AUSTRALIA & NEW ZEALAND
- MADE IN ENGLAND
- HAND CRAFTED & HAND FINISHED
- PREMIUM QUALITY 32MM BRASS TUBE AND FITTINGS
- CONCEALED SINGLE FIXING SCREW IN EACH MOUNT
- MOISTURE RESISTANT FOR USE
 WITHIN SHOWERS AND OVER BATHS
- CAN BE EARTHED TO REDUCE STATIC ELETRICITY BUILD-UP







FINISHES: CHROME (CP) • NICKEL (NI) • PEWTER (PF) • GOLD (IG) • BRONZE (BZ) SATIN BRASS (SB) • POLISHED BRASS (BR) • ANTIQUE BRASS (AB) • GUN METAL (GM)

Luxury Detailing

ORNATE 450MM GRAB RAIL.

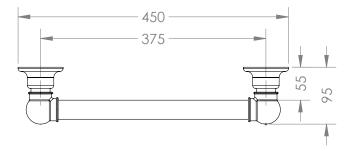
CODE: HHRS-GRAB450

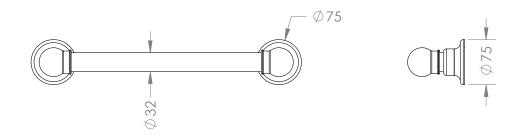
COMPLIANT GRAB RAILS:

TESTED FOR COMPLIANCE WITH AUSTRALIAN STANDARD **AS 1428.1 2009** DESIGN FOR ACCESS AND MOBILITY.

- DESIGNED FOR INSTALLATION IN AUSTRALIA & NEW ZEALAND
- MADE IN ENGLAND
- HAND CRAFTED & HAND FINISHED
- PREMIUM QUALITY 32MM BRASS TUBE AND FITTINGS
- CONCEALED SINGLE FIXING SCREW IN EACH MOUNT
- MOISTURE RESISTANT FOR USE
 WITHIN SHOWERS AND OVER BATHS
- CAN BE EARTHED TO REDUCE STATIC ELETRICITY BUILD-UP







Luxury Detailing

ORNATE 600MM GRAB RAIL.

CODE: HHRS-GRAB600

COMPLIANT GRAB RAILS:

TESTED FOR COMPLIANCE WITH AUSTRALIAN STANDARD **AS 1428.1 2009** DESIGN FOR ACCESS AND MOBILITY.

- DESIGNED FOR INSTALLATION IN AUSTRALIA & NEW ZEALAND
- MADE IN ENGLAND
- HAND CRAFTED & HAND FINISHED
- PREMIUM QUALITY 32MM BRASS TUBE AND FITTINGS
- CONCEALED SINGLE FIXING SCREW IN EACH MOUNT
- MOISTURE RESISTANT FOR USE
 WITHIN SHOWERS AND OVER BATHS
- CAN BE EARTHED TO REDUCE STATIC ELETRICITY BUILD-UP







FINISHES: CHROME (CP) • NICKEL (NI) • PEWTER (PF) • GOLD (IG) • BRONZE (BZ) SATIN BRASS (SB) • POLISHED BRASS (BR) • ANTIQUE BRASS (AB) • GUN METAL (GM)

Luxury Detailing

ORNATE 900MM GRAB RAIL.


CODE: HHRS-GRAB900


COMPLIANT GRAB RAILS:

TESTED FOR COMPLIANCE WITH AUSTRALIAN STANDARD **AS 1428.1 2009** DESIGN FOR ACCESS AND MOBILITY.

- DESIGNED FOR INSTALLATION IN AUSTRALIA & NEW ZEALAND
- MADE IN ENGLAND
- HAND CRAFTED & HAND FINISHED
- PREMIUM QUALITY 32MM BRASS TUBE AND FITTINGS
- CONCEALED SINGLE FIXING SCREW IN EACH MOUNT
- MOISTURE RESISTANT FOR USE
 WITHIN SHOWERS AND OVER BATHS
- CAN BE EARTHED TO REDUCE STATIC ELETRICITY BUILD-UP







Luxury Detailing

ORNATE L-SHAPED GRAB RAIL 450 X 450 OVERALL.

CODE: HHRL-GRAB450-450

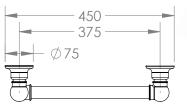
COMPLIANT GRAB RAILS:

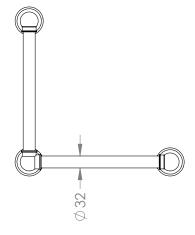
TESTED FOR COMPLIANCE WITH AUSTRALIAN STANDARD **AS 1428.1 2009** DESIGN FOR ACCESS AND MOBILITY.

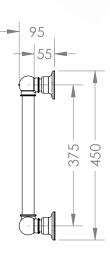
- DESIGNED FOR INSTALLATION IN AUSTRALIA & NEW ZEALAND
- MADE IN ENGLAND
- HAND CRAFTED & HAND FINISHED
- PREMIUM QUALITY 32MM BRASS TUBE AND FITTINGS
- CONCEALED SINGLE FIXING SCREW IN EACH MOUNT
- MOISTURE RESISTANT FOR USE
 WITHIN SHOWERS AND OVER BATHS
- CAN BE EARTHED TO REDUCE STATIC ELETRICITY BUILD-UP



Right handed installation







450

Luxury Detailing

ORNATE L-SHAPED GRAB RAIL 600 X 600 OVERALL.

CODE: HHRL-GRAB600-600

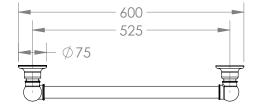
600

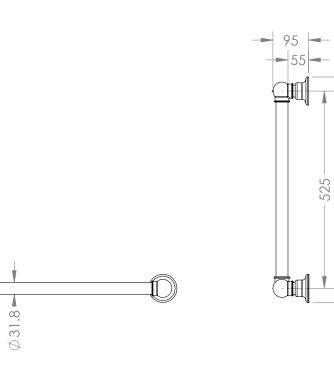
COMPLIANT GRAB RAILS:

TESTED FOR COMPLIANCE WITH AUSTRALIAN STANDARD **AS 1428.1 2009** DESIGN FOR ACCESS AND MOBILITY.

- DESIGNED FOR INSTALLATION IN AUSTRALIA & NEW ZEALAND
- MADE IN ENGLAND
- HAND CRAFTED & HAND FINISHED
- PREMIUM QUALITY 32MM BRASS TUBE AND FITTINGS
- CONCEALED SINGLE FIXING SCREW IN EACH MOUNT
- MOISTURE RESISTANT FOR USE
 WITHIN SHOWERS AND OVER BATHS
- CAN BE EARTHED TO REDUCE STATIC ELETRICITY BUILD-UP







FINISHES: CHROME (CP) • NICKEL (NI) • PEWTER (PF) • GOLD (IG) • BRONZE (BZ) SATIN BRASS (SB) • POLISHED BRASS (BR) • ANTIQUE BRASS (AB) • GUN METAL (GM)

600

Luxury Detailing

ORNATE LEFT-HANDED L-SHAPED GRAB RAIL 450 X 600 OVERALL.

CODE: HHRL-GRAB450-600LH

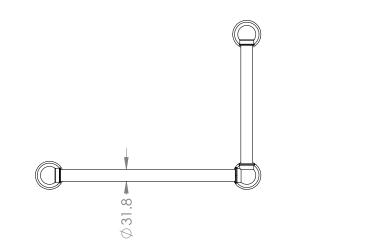
COMPLIANT GRAB RAILS:

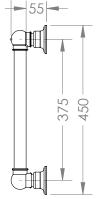
TESTED FOR COMPLIANCE WITH AUSTRALIAN STANDARD **AS 1428.1 2009** DESIGN FOR ACCESS AND MOBILITY.

- DESIGNED FOR INSTALLATION IN AUSTRALIA & NEW ZEALAND
- MADE IN ENGLAND
- HAND CRAFTED & HAND FINISHED
- PREMIUM QUALITY 32MM BRASS TUBE AND FITTINGS
- CONCEALED SINGLE FIXING SCREW IN EACH MOUNT
- MOISTURE RESISTANT FOR USE
 WITHIN SHOWERS AND OVER BATHS
- CAN BE EARTHED TO REDUCE STATIC ELETRICITY BUILD-UP









FINISHES: CHROME (CP) • NICKEL (NI) • PEWTER (PF) • GOLD (IG) • BRONZE (BZ) SATIN BRASS (SB) • POLISHED BRASS (BR) • ANTIQUE BRASS (AB) • GUN METAL (GM)

Luxury Detailing

ORNATE LEFT-HANDED L-SHAPED GRAB RAIL 450 X 900 OVERALL.


CODE: HHRL-GRAB450-900LH

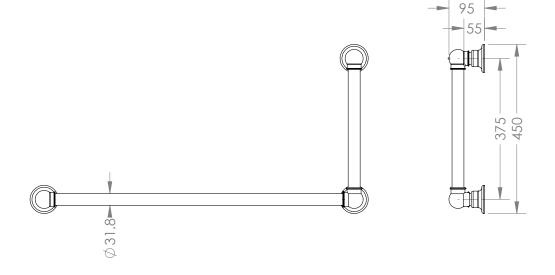
COMPLIANT GRAB RAILS:

TESTED FOR COMPLIANCE WITH AUSTRALIAN STANDARD **AS 1428.1 2009** DESIGN FOR ACCESS AND MOBILITY.

- DESIGNED FOR INSTALLATION IN AUSTRALIA & NEW ZEALAND
- MADE IN ENGLAND
- HAND CRAFTED & HAND FINISHED
- PREMIUM QUALITY 32MM BRASS TUBE AND FITTINGS
- CONCEALED SINGLE FIXING SCREW IN EACH MOUNT
- MOISTURE RESISTANT FOR USE
 WITHIN SHOWERS AND OVER BATHS
- CAN BE EARTHED TO REDUCE STATIC ELETRICITY BUILD-UP







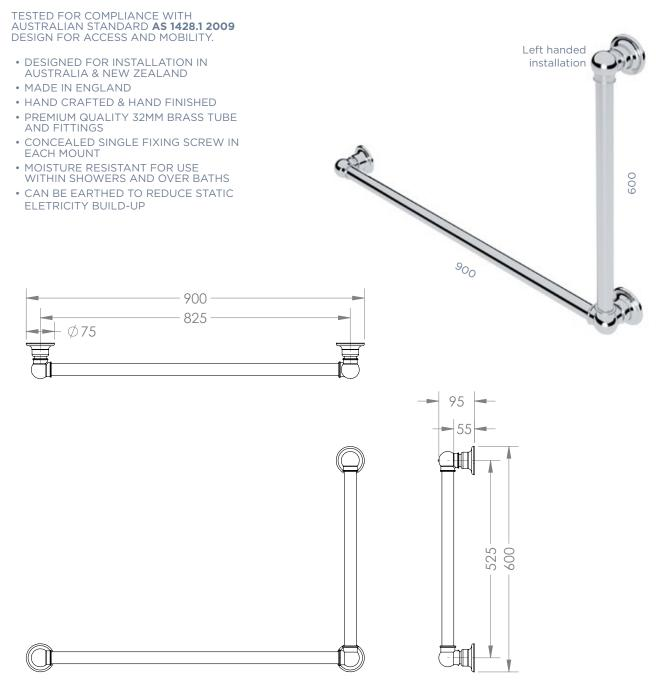
FINISHES: CHROME (CP) • NICKEL (NI) • PEWTER (PF) • GOLD (IG) • BRONZE (BZ) SATIN BRASS (SB) • POLISHED BRASS (BR) • ANTIQUE BRASS (AB) • GUN METAL (GM)

Luxury Detailing

ORNATE LEFT-HANDED L-SHAPED GRAB RAIL 600 X 900 OVERALL.

CODE: HHRL-GRAB600-900LH

COMPLIANT GRAB RAILS:



Luxury Detailing


ORNATE RIGHT-HANDED L-SHAPED GRAB RAIL 450 X 600 OVERALL.

CODE: HHRL-GRAB450-600RH

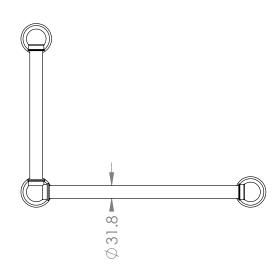
COMPLIANT GRAB RAILS:

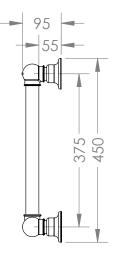
TESTED FOR COMPLIANCE WITH AUSTRALIAN STANDARD **AS 1428.1 2009** DESIGN FOR ACCESS AND MOBILITY.

- DESIGNED FOR INSTALLATION IN AUSTRALIA & NEW ZEALAND
- MADE IN ENGLAND
- HAND CRAFTED & HAND FINISHED
- PREMIUM QUALITY 32MM BRASS TUBE AND FITTINGS
- CONCEALED SINGLE FIXING SCREW IN EACH MOUNT
- MOISTURE RESISTANT FOR USE
 WITHIN SHOWERS AND OVER BATHS
- CAN BE EARTHED TO REDUCE STATIC ELETRICITY BUILD-UP









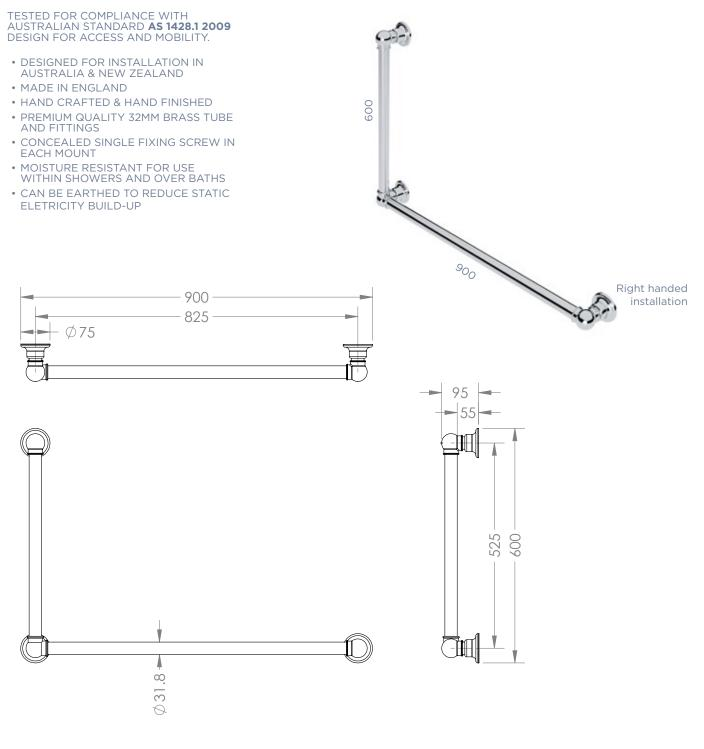
FINISHES: CHROME (CP) • NICKEL (NI) • PEWTER (PF) • GOLD (IG) • BRONZE (BZ) SATIN BRASS (SB) • POLISHED BRASS (BR) • ANTIQUE BRASS (AB) • GUN METAL (GM)

Luxury Detailing


ORNATE RIGHT-HANDED L-SHAPED GRAB RAIL 600 X 900 OVERALL.

CODE: HHRL-GRAB600-900RH

COMPLIANT GRAB RAILS:



FINISHES: CHROME (CP) • NICKEL (NI) • PEWTER (PF) • GOLD (IG) • BRONZE (BZ) SATIN BRASS (SB) • POLISHED BRASS (BR) • ANTIQUE BRASS (AB) • GUN METAL (GM)



Hawthorn Hill Insury Detailing